

GMT MONTHLY MEMBERSHIP PROGRESS REPORT

Results as of: 8/31/2019

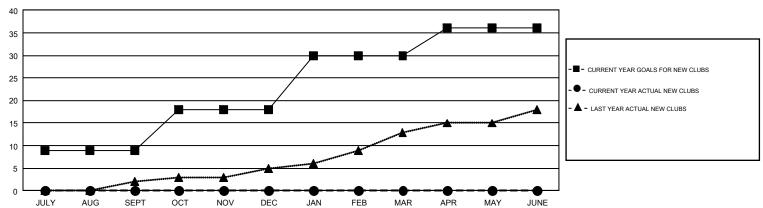
GMT Constitutional Area 8, Group A

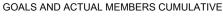
GMT: OPEN

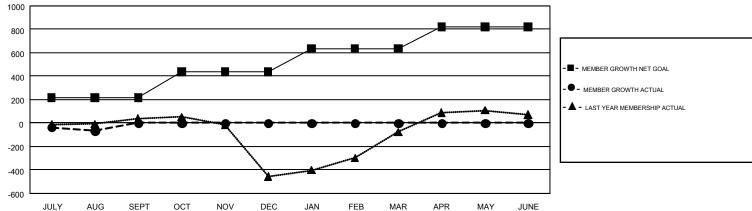
REPORT DOES NOT INCLUDE CLUBS IN UNDISTRICTED AREAS.

Clubs				Members				
	RESULTS FO	R 2019-2020		RESULTS FOR 2019-2020				
QUARTER	NEW CLUB GOAL	NEW CLUBS	DROPPED CLUBS	QUARTER	MEMBER GROWTH NET GOAL	MEMBER GROWTH ACTUAL	DROPPED MEMBERS ACTUAL (including transfers)	
JULY/AUG/SEPT	9	0	2	JULY/AUG/SEPT	216	60	108	
OCT/NOV/DEC	9	0	0	OCT/NOV/DEC	220	0	0	
JAN/FEB/MAR	12	0	0	JAN/FEB/MAR	200	0	0	
APR/MAY/JUNE	6	0	0	APR/MAY/JUNE	185	0	0	

GOALS AND ACTUAL NEW CLUBS CUMULATIVE







DROPPED CLUBS: 2		21 CLUBS OF 292 ADDED 1 OR MORE	GENDER DISTRIBUTION		
		NEW MEMBERS	MALE	5,195 (71.56%)	
			FEMALE	2,065 (28.44%)	
DROPPED MEMBERS					
DECEASED	6	CLICK HERE FOR CUMULATIVE	TOTAL FAMILY UNIT MEMBERS		195
CLUB CANCELLED 26 OTHER 76		MEMBERSHIP DATA	FAMILY MEMBERS PAYING HALF DUES		
					102
TOTAL	108				